# **ANNUAL REPORT** 2017-2018

Helping People Help Themselves

# SOUTH CENTRAL SCHRA HUMAN RESOURCE AGENCY



#### ANNUAL REPORT 2017- 2018 TABLE OF CONTENTS

Message from the Executive Director	Page	1
SCHRA PROFILE: Profile/Map SCHRA Programs At-a-Glance Organizational Chart Senior Staff Neighborhood Service Centers	Page Page Page Page Page	3 4 5
REGULATORY BODIES: Overview Board Officers SCHRA Governing Board SCHRA Policy Council	Page Page Page Page	8 9
FISCAL SERVICES: Combined Statement of Revenues & Expenditures Combined Balance Sheet Financial Report by Contract	Page Page Page	13
PROGRAM SUMMARIES:Nutrition Services for the Elderly - CongregateNutrition Services for the Elderly - Home DeliveredHome & Community Based Services (Meals)Homemaker ServicesFoster Grandparent ProgramRetired Senior Volunteer ProgramSenior Community Service Employment ProgramLow Income Home Energy Assistance ProgramCommunity Services Block Grant ProgramSSBG/Protective Service Homemaker ProgramWeatherization Assistance ProgramCommunity Representative Payee ProgramEmergency Food Assistance ProgramDrug & Alcohol Safety ProgramJustice ServicesLincoln County Recovery Court22 <sup>nd</sup> District Recovery Court – Lawrence CountyJAG Pre-Release Case ManagementHead Start/Early Head Start	Page Page Page Page Page Page Page Page	17 18 20 22 23 24 26 27 30 31 32 33 34 35 36 37 38

The agency has worked hard to adapt to meet the challenges and opportunities of our mission. We continue to work toward the goals outlined in the agency's strategic plan with a focus on catalyzing resources and expanding services. We continue to improve the agency's facilities and equipment. The central office has had improvements with the addition of newly renovated restrooms that now meet ADA requirements. The central office also received new led lighting, new energy efficient windows, parking lot sealing and stripping, roof repairs, and new industrial gutters. This past summer we also worked with Franklin County Government to renovate a space for a new Neighborhood Service Center in Winchester. The new center was a much needed improvement.

We continue to make a great commitment to improve Head Start locations with safety concerns, new playgrounds and seeking better locations for our centers. The agency received funds to purchase the Lincoln Early Head Start and the replacement of the roof. We received a land donation from the City of Manchester for a new Early Head Start in Coffee County. We have also received stage 1 approval from the Atlanta Regional Office for its construction. We hope to have bids awarded in late Spring 2019.

Our Justice Services program continues to expand with the new Recovery Courts in Lincoln and Lawrence. The program also received a grant for Tele-Conferencing equipment that allows for remote location treatment sessions. This equipment also allows for a national or regional meeting here at the agency without travel.

Our Nutrition program continues to improve by reducing the operations deficit and delivering better service. An additional \$300,000 has been added for meals through CSBG in FY 18-19. We are also working with the state to leverage more administrative funding for the program.

In September, senior staff, our Board Chair, and I conducted a two-day strategic planning meeting in Franklin, TN. The meeting produced specific objectives and work plans for the coming year. CSBG funding has been granted for our website redesign and outreach for agency programing.

In summation, the past year has started a transformation of the agency. Our staff is motivated by the mission of SCHRA. We are committed to being known by our works and actions and not our words. It is an honor to serve with the employees of SCHRA!

Sincerely,

Paul T. Rosson

Paul T. Rosson, Executive Director

#### SOUTH CENTRAL HUMAN RESOURCE AGENCY PROFILE

#### WHO WE ARE

South Central Human Resource Agency (SCHRA) was created July 11, 1973; and chartered as a public non-profit agency February 19, 1975; and as determined by the IRS, a 501 (c) 3 tax exempt organization. SCHRA is a Human Resource Agency and a Community Action Agency.

#### WHAT IS OUR MISSION

Our mission is to provide low income individuals and communities access to educational, economic, nutritional, and social services that promote and encourage self-reliance through our partnerships with local, state, and federal resources.

#### A COMMUNITY ACTION AGENCY

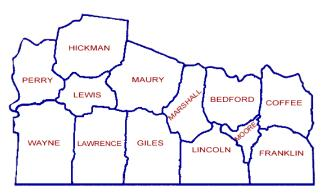
Community Action Agencies (CAA) were created out of the Economic Opportunity Act of 1964 to combat poverty. SCHRA has received designation as the Community Action Agency, under the Community Services Block Grant.

#### A HUMAN RESOURCE AGENCY

The goal is to promote the development of human resources in South Central Tennessee through effective and efficient delivery of human services. (TCA 13-26-102)

#### SERVICE AREA

From our central office at 1437 Winchester Hwy. in Fayetteville, Tennessee, we strive to effectively deliver human service programs and oversee the coordination efforts through our Neighborhood Service Centers located in each county. SCHRA service area contains over 6,500 square miles of vastly rural county and supports a population of approximately 423,012 individuals, in the following counties: Bedford, Coffee,



Franklin, Giles, Hickman, Lawrence, Lewis, Lincoln, Marshall, Maury, Moore, Perry, and Wayne. Our Title V Program has expanded to four additional counties east of our area: Bledsoe, Grundy, Marion, and Sequatchie.

SCHRA has thirteen Neighborhood Service Centers and twenty Head Start Centers across our area, seven Early Head Start Centers located in Bedford, Coffee, Giles, Lawrence, Lincoln and Maury (2) counties, and three Pre-K collaborations in Franklin, Maury, and Wayne counties. The Nutrition Program has twenty-one congregate meal sites and two main kitchens – one in Fayetteville, Lincoln County and one in Hohenwald, Lewis County.

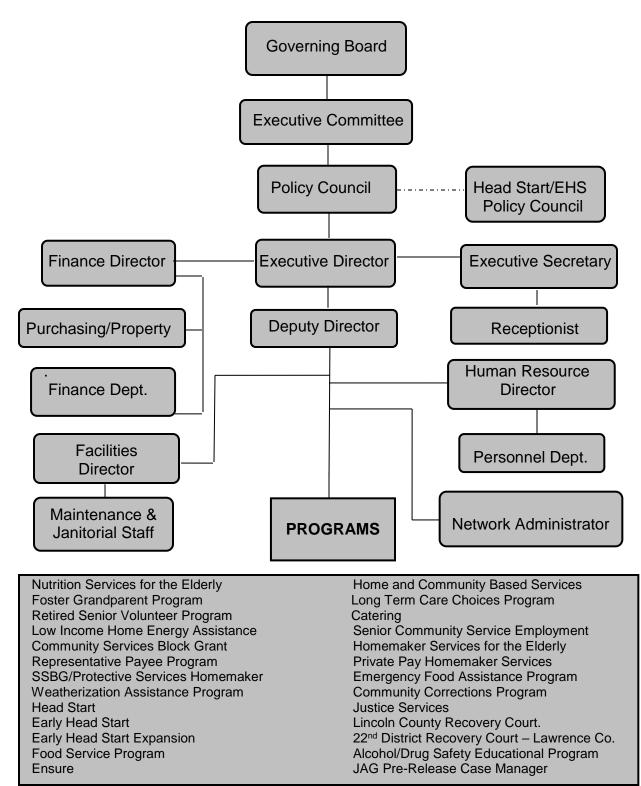
#### SCHRA Programs At-a-Glance

<u>Program</u> Home & Community Based Program (OPTIONS) Medicaid Waiver/Homemaker/Family Caregiver, Respite Sitter/Meals/Long Term Care Choices	<u>Goal</u> Provides homemaker, personal care, sitter service, and home delivered meals to elderly and adults 18 years or older with a disability.
Foster Grandparents (FGP)	Provides stipend volunteer opportunities for limited income persons' age 55 and over to give support services to children with "special needs" in the community
Retired Senior Volunteer Program (RSVP)	Provides opportunities for retired persons 55 and older to serve their communities in volunteering on a regular basis in a variety of settings.
Senior Community Service Employment Program - Title V	Assists economically disadvantaged people age 55 and older by providing immediate supplemental income, work experience, training and assistance with placement in permanent employment situations.
Low Income Energy Assistance Program - LIHEAP	Provides financial assistance for heating costs to elderly, handicapped and low income persons.
Community Services Block Grant - CSBG	Provides access to programs and services needed by elderly, handicapped and low-income persons through Neighborhood Service Centers.
Social Services Block Grant/Protective Service Homemaker	Provides support services to adults who have been threatened with abuse, neglect, or exploitation.
Emergency Food Assistance Program (Commodities)	Provide USDA donated food products to low income households at distribution held quarterly in each of our thirteen counties.
Weatherization Assistance Program	To improve energy efficiency and reduce energy costs of low income households by utilizing energy efficient materials.
Justice Services	Provide alternative to incarceration for non-violent felony offenders.
Alcohol/Drug Safety Education	A court ordered education program providing a minimum of 12 hours of education pertaining to substance abuse, physiological and psychological aspects of alcohol and drug use.
Head Start/Early Head Start	Provide comprehensive educational opportunities for low-income and special needs children and empower families.
Food Service Program	Provides a hot nutritious noon-time meal to individuals for a fee without limited qualifications.
Nutrition Services for the elderly	Provides a hot nutritious noon-time meal at congregate meal sites for individuals 60 years of age and older, and delivers meals to eligible homebound.
Ensure	For sale to the public, with no qualifications, at a discounted price.
Catering	The Nutrition Program offers full service catering to the public for a fee, depending on what you order. The funds from catering help generate enough income to purchase equipment as needed and to help sustain the Nutrition program at five days a week.
Community Representative Payee Program	Provides money management services to assist persons who are incapable of keeping track of financial matters. Must receive Social Security or disability benefit and certified by a physician to be incapable of money management.
Private Pay Homemaker Services	Provides light housekeeping and respite sitter services, on a fee basis, with no limiting qualifications.
Recovery Court – Lawrence & Lincoln Co.	Cost effective alternative to incarceration for individuals whose involvement in the criminal justice system is rooted in serious addition to drugs and alcohol.
JAG Pre-Lease Case Manager	In-house pre-lease case management services to offenders within a minimum of 60 days prior to release

ſ

#### SOUTH CENTRAL HUMAN RESOURCE AGENCY

#### **ORGANIZATIONAL CHART**



#### SOUTH CENTRAL HUMAN RESOURCE AGENCY SENIOR STAFF

Paul Rosson, Executive Director Sara Brown, Deputy Director/Community Services Director Amy Ezell, Finance Director Julie Kent, Assistant Finance Director Lisa Salvador, Purchasing Officer Scarlet Patterson, Human Resource Director Patsy Freeman, Executive Secretary Ron Teeples, Facilities Manager Patric Bennett, Network Administrator Cindy Campbell, Homemaker Services Director Teresa Swafford, Community Representative Payee Director Kathie Larsen, FGP and RSVP Director Pamela Morris, Title V Director Laure Hopper, Head Start/EHS Director Ju'Nequail Smith, Assistant Head Start/EHS Director Rebekah Provost-Emmons, Justice Services Director Dee Dee Sneed, EFAP Director/Assistant Community Services Director Patricia Keenan, Community Advocate

"The greatest asset of a company is its people."

- Jorge Paulo Lemann (Co-founder, Banco Garantia)

#### SOUTH CENTRAL HUMAN RESOURCE AGENCY

#### **NEIGHBORHOOD SERVICE CENTERS**

BEDFORD COUNTY	200 Dover St. Shelbyville, TN 37160	931-488-3062
COFFEE COUNTY	414 Wilson Avenue Tullahoma, TN 37388	931-461-0041
FRANKLIN COUNTY	825 Dinah Shore Blvd. Winchester, TN 37398	931-967-1438
GILES COUNTY	125 South Cedar Lane Pulaski, TN 38478	931-363-5382
HICKMAN COUNTY	101 College St. Centerville, TN 37033	931-729-5921
LAWRENCE COUNTY	232 N. Military St. Lawrenceburg, TN 38464	931-762-7863
LEWIS COUNTY	43 Smith Avenue Hohenwald, TN 38462	931-796-4825
LINCOLN COUNTY	1437 Winchester Hwy. Fayetteville, TN 37334	931-433-7182
MARSHALL COUNTY	1572 Old Columbia Hwy. Lewisburg, TN 37091	931-359-6393
MAURY COUNTY	5021 Trotwood Avenue Columbia, TN 38401	931-388-1173
MOORE COUNTY	251 Majors Blvd. Lynchburg, TN 37359	931-759-7827
PERRY COUNTY	100 North Popular St. Linden, TN 37096	931-589-2130
WAYNE COUNTY	525 B Highway 64 E Waynesboro, TN 38485	931-722-3717

#### OVERVIEW OF SCHRA REGULATORY BODIES THE GOVERNING BOARD, EXECUTIVE COMMITTEE & POLICY COUNCIL

The corporate powers of the South Central Human Resource Agency (SCHRA) are vested in its Governing Board, which is responsible for fulfilling Agency objectives and establishing policy guidelines and direction. The SCHRA Governing Board has delegated authority to the Executive Committee of the South Central Tennessee Development District (SCTDD) to act for it, and has authorized the Policy Council to administer Agency activities within the framework of established policies and in conformance with Federal/State program guidelines.

The SCHRA Governing Board is composed of representatives from each of the thirteen counties that the Agency serves. Membership consists of the county executive/mayor of each county, the mayor of each municipality, and thirteen human resource representatives appointed by the county mayor/executive, and one state senator and one state representative whose districts lie within the Development District.

Similarly, the Executive Committee of the SCTDD is comprised of thirteen county/metro executives, three minority representatives, one state senator, one state representative, and six city mayors; and, as authorized, acts for the Governing Board.

The membership of the Policy Council is comprised of one third elected public officials currently holding office, one third are persons chosen in accordance with democratic selection procedures to assure that they are representatives of the poor in the area they serve, and the remainder members are officials or members of business, industry, religious, welfare, education, and other major groups with interest in the community. This is known as a tripartite board to insure compliance with the Community Services Block Grant Act.

Additionally, serving on the Policy Council in a voting status, is a Head Start Policy Council Representative, and in a non-voting status a Licensed Attorney, Financial Management Representative, and an Early Childhood Education Representative. These seats on our board are to meet the requirements of the Head Start Act.

The Policy Council meets six times (bi-monthly) a year; the Executive Committee of the SCTDD, acting for the SCHRA Governing Board, meets in concert with and ratifies Policy Council Actions including program budgets, proposals, and contracts approved by the Policy Council. The SCHRA Governing Board meets annually.

The members of these bodies play a critical role in overseeing programs, ratifying policies and helping to plan the future of our Agency. Without a strategy based on knowledge and placed in the hands of competent and concerned individuals, we would have only random ideas without a guiding purpose or direction.

#### SOUTH CENTRAL HUMAN RESOURCE AGENCY OFFICERS 2017-2018



Mayor Joe Boyd Liggett

**Mayor Sloan Stewart** 

Mr. Charles Sain



**Mayor Wallace Cartwright** 

**Policy Council Officers:** 

Chairman: Moore County/Metro Mayor Sloan Stewart Vice Chairman: Marshall County Mayor Joe Boyd Liggett Secretary: Mr. Charles Sain

#### **Governing Board Officers:**

Chairman: Moore County/Metro Mayor Sloan Stewart Vice Chairman: Marshall County Mayor Joe Boyd Liggett Secretary: Shelbyville Mayor Wallace Cartwright

#### SOUTH CENTRAL HUMAN RESOURCE AGENCY GOVERNING BOARD 2017-2018

#### **BEDFORD COUNTY**

County Mayor Eugene Ray Mayor Jenny Hunt-Bell Buckle Mayor Rachel P. Swift-Normandy Mayor Wallace Cartwright-Shelbyville Mayor Thomas Hurt-Wartrace Mrs. Cathy Hayes

#### COFFEE COUNTY

County Mayor Gary Cordell Mayor Lonnie Norman-Manchester Mayor Lane Curlee-Tullahoma Mr. Charles Sain

#### **FRANKLIN COUNTY**

County Mayor Richard Stewart Mayor Joyce Brown-Cowan Mayor Terry Harell-Winchester Mayor Robin Smith-Decherd Mayor David Kelley-Estill Springs Mayor Doyle Steel-Huntland Ms. Melanie Smith

#### **GILES COUNTY**

County Mayor Janet Vanzant Mayor Tim McConnell-Ardmore Mayor Pat Ford-Pulaski Mayor Carolyn Thompson Adams-Elkton Mayor Charles Jett-Lynnville Mayor Tracy Wilburn-Minor Hill Mrs. Priscilla McNairy

#### **HICKMAN COUNTY**

County Mayor Shaun Lawson Mayor Gary Jacobs-Centerville Mr. Rick Humphrey

#### LAWRENCE COUNTY

County Executive T. R. Williams Mayor Keith Durham-Lawrenceburg Mayor Robin Cobb-Ethridge Mayor Bubba Carter-St. Joseph Mayor Jesse Turner-Loretto Mr. William McNairy Ms. Sandy Calvert

#### LEWIS COUNTY

County Mayor Bill Webb Mayor Danny McKnight-Hohenwald Mrs. Brenda Helentjaris

#### LINCOLN COUNTY

County Mayor Bill Newman Mayor Jon Law-Fayetteville Mayor Kenneth Richardson-Petersburg Mr. Freddie McKinney Mr. Anthony Taylor

#### MARSHALL COUNTY

County Mayor Joe Boyd Liggett Mayor Danny Bingham-Chapel Hill Mayor Melissa Peters-Cornersville Mayor Jim Bingham-Lewisburg Mr. John Campbell Mr. Robert L. Williams

#### MAURY COUNTY

County Mayor Charles Norman Mayor Dean Dickey-Columbia Mayor James L. Bailey, Jr.-Mt. Pleasant Mayor Rick Graham-Spring Hill Ms. Angela Slack

#### MOORE COUNTY

Metropolitan Executive Sloan Stewart Mr. Coleman March

#### PERRY COUNTY

County Mayor Terry Richardson Mayor Wess Ward-Linden Mayor Robby Moore-Lobelville Mrs. Joanne Lord

#### WAYNE COUNTY

County Mayor Jim Mangubat Mayor Randy Burns-Clifton Mayor Jeff Howell-Waynesboro Mayor Glenn Brown-Collinwood Ms. Brenda Mathis

Representative Barry Doss Senator Joey Hensley

#### SOUTH CENTRAL HUMAN RESOURCE AGENCY POLICY COUNCIL 2017 - 2018

#### **BEDFORD COUNTY**

County Mayor Eugene Ray Mrs. Cathy Hayes

#### COFFEE COUNTY

County Mayor Gary Cordell Mr. Charles Sain, Education Rep. Ms. Patricia Gibbs, Head Start/EHS Liaison

#### FRANKLIN COUNTY

County Mayor Richard Stewart Mrs. Melanie Smith

#### **GILES COUNTY**

County Mayor Janet Vanzant Mrs. Priscilla McNairy Judge John Damron, Legal Rep.

#### HICKMAN COUNTY

County Mayor Shaun Lawson Mr. Rick Humphrey

#### LAWRENCE COUNTY

County Executive T. R. Williams Ms. Sandy Calvert Mr. Scott Franks, Financial Rep.

#### LEWIS COUNTY

County Mayor Bill Webb Mrs. Brenda Helentjaris

#### LINCOLN COUNTY

County Mayor Bill Newman Mr. Freddie McKinney

#### MARSHALL COUNTY

County Mayor Joe Boyd Liggett Mr. John Campbell

#### MAURY COUNTY

County Mayor Charles Norman Ms. Angela Slack

#### **MOORE COUNTY**

Metropolitan Executive Sloan Stewart Mr. Coleman March

#### PERRY COUNTY

County Mayor Terry Richardson Mrs. Joanne Lord

#### WAYNE COUNTY

County Mayor Jim Mangubat Ms. Brenda Mathis

#### SOUTH CENTRAL HUMAN RESOURCE AGENCY COMBINED STATEMENT OF REVENUES AND EXPENDITURES FOR THE TWELVE MONTHS ENDED JUNE 30, 2018

#### REVENUES

Head Start	\$7,264,073.00
Head Start USDA	373,753.00
Head Start Training & Technical Assistance	82,733.00
Early Head Start	600,849.00
Early Head Start USDA	31,011.00
EHS Training & Technical Assistance	13,849.00
Head Start Restricted	3,358.00
EHS Expansion	2,451,922.00
Early Head Start Expansion USDA	48,374.00
EHS Expansion Training & Technical Assistance	57,579.00
Community Services Block Grant	935,481.00
Community Services Block Grant restricted	3,972.00
Protective Service Homemaker Program (SSBG)	222,214.00
Low Income Home Energy Assistance Program – THDA	3,383,822.00
LIHEAP/Weatherization	195,833.00
Weatherization Assistance Program	198,603.00
State Appropriations	264,848.00
SCHRA Discretionary Account	196,472.00
SCHRA Special Project	3,497.00
Alcohol & Drug Safety Program	12,925.00
Bedford Imagination Library	50,814.00
Ensure	64,700.00
Nutrition Services for the Elderly	1,338,435.00
Food Service Program	1,028,519.00
Catering	106,125.00
Homemaker Services	279,850.00
Community Corrections Program	525,112.00
Recovery Courts	139,870.00
Recovery Court Fees	21,927.00
Judicial Ádvocate	65,000.00
MRT Training	2,430.00
DNA Services	(161.00)
Senior Community Services Project Title V - SSAI	669,769.00
Retired Senior Volunteer Program	32,100.00
Foster Grandparents Program	266,462.00
Foster Grandparents Program – Restricted	50.00
TN Emergency Food Assistance Program Restricted	528.00
TN Emergency Food Assistance Program 9/17	42,016.00
TN Emergency Food Assistance Program 9/18	56,904.00
Community Representative Payee Program	117,037.00
J   -J	

#### TOTAL REVENUES

<u>\$21,152,655.00</u>

## COMBINED STATEMENT OF REVENUES AND EXPENDITURES cont'd EXPENDITURES

Head Start Head Start USDA Head Start Training & Technical Assistance Early Head Start Early Head Start USDA EHS Training & Technical Assistance Head Start Restricted EHS Expansion EHS Expansion Training & Technical Assistance EHS Expansion USDA Community Services Block Grant Community Services Block Grant - Restricted Protective Service/Homemaker Program (SSBG) Low Income Home Energy Assistance Program – THDA LIHEAP/Weatherization Weatherization Assistance Program State Appropriations SCHRA Discretionary Account SCHRA Special Project Alcohol & Drug Safety Program Bedford Imagination Library Ensure Nutrition Services for the Elderly Catering Food Service Program Homemaker Services - SCTDD Community Corrections Program Recovery Courts Recovery Courts Recovery Courts Recovery Court Fees Judicial Advocate MRT Training DNA Services Senior Community Services Project Title V – SSAI Retired Senior Volunteer Program Foster Grandparents Program Foster Grandparents Program Foster Grandparents Program Foster Grandparents Program Program Restricted TN Emergency Food Assistance Program Restricted TN Emergency Food Assistance Program PY'17 TN Emergency Food Assistance Program PY'18 Community Representative Payee Program	\$7,264,073.00 373,753.00 82,733.00 600,849.00 31,011.00 13,849.00 4,234.00 2,452,698.00 58,475.00 48,374.00 935,481.00 795.00 222,214.00 3,383,822.00 196,497.00 198,603.00 239,115.00 84,934.00 2,309.00 12,925.00 25,148.00 52,957.00 1,340,956.00 87,750.00 1,021,620.00 296,944.00 527,103.00 140,676.00 12,500.00 65,498.00 3,395.00 (161.00) 669,915.00 32,100.00 266,462.00 - 42,016.00 56,904.00 110,156.00
TOTAL EXPENDITURES	<u>\$ 20,958,683.00</u>
Excess of Revenues Over (Under) Expenditures	<u>\$ 193,972.00</u>

#### SOUTH CENTRAL HUMAN RESOURCE AGENCY **COMBINED BALANCE SHEET** JUNE 30, 2018

ASSET	S			
AUULI	Cash		\$	81,470.00
	Cash - Liquid Funds Account - Restricted			319,378.00
	Local Gov't Investment Pool			102,177.00
	Certificate of Deposit			468,522.00
	Cash – Community Representative Payee Program		ł	554,141.00
	Inventory - Consumable Supplies			17,913.00
	Prepayments Receivable			104,399.00 164,258.00
	*Inventory – Nutrition		Ι,	30,912.00
	**Inventory – Commodities			122,611.00
	Current Assets			965,781.00
	Net Pension Asset		1,9	995,505.00
	Deferred Outflows related to Pensions			88,502.00
	Land & Buildings			590,223.00
	Leasehold Improvements Vehicles & Other Equipment			966,906.00 941,439.00
	Accumulated Depreciation			<u>581,015.00</u> )
TOTAL	ASSETS			067,341.00
			-insta	<u> </u>
LIABIL	ITIES AND FUND EQUITY Liabilities:			
	Accounts Payable	\$		120,363.00
	Withholdings & Benefits Payable	-	4	436,582.00
	Accrued Audit Fee			30,330.00
	Accrued Leave		:	319,924.00
	Deferred Inflows related to Pension			88,896.00
	Unearned Revenue			367.00
	Due to Grantors Due to Grantors – Commodities			558,659.00
				122,612.00
TOTAL	LIABILITIES		<u>\$ 1,0</u>	<u>677,733.00</u>
	Fund Equity:			
	Investment in Land & Buildings			690,223.00
	Investment in Leasehold Improvements			966,906.00
	Investment in other Fixed Assets			941,439.00
	Accumulated Depreciation		(1,:	581,015.00)
	Fund Balance – Restricted		(	626,553.00
	Restricted for Pension Benefits			995,505.00
	Fund Balance - Unrestricted		-	749,997.00
TOTAL	FUND EQUITY		<u>\$6,</u>	389,608.00
TOTAL	LIABILITIES AND FUND EQUITY		<u>\$8,0</u>	067,341.00

\*This statement does not include in-kind contribution activities. \*\*This statement for the twelve months ending June 30, 2018 is presented on the cash basis.

ſ

#### SOUTH CENTRAL HUMAN RESOURCE AGENCY FINANCIAL REPORT BY CONTRACT THRU JUNE 30, 2018

#### Reimbursement Programs

Program	Funding Source	Contract Year End	Annual Budget
Head Start	US Dept. of Health & Human Services	8/31/18	8,442,087
Head Start T & T A	US Dept. of Health & Human Services	8/31/18	95,916
Head Start USDA	TN Dept. of Human Services	9/30/17	377,107
Head Start USDA	TN Dept. of Human Services	9/30/18	377,107
Early Head Start	US Dept. of Health & Human Services	8/31/18	688,971
Early Head Start T & TA	US Dept. of Health & Human Services	8/31/18	16,537
Early Head Start USDA	TN Dept. of Human Services	9/30/17	25,604
Early Head Start USDA	TN Dept. of Human Services	9/30/18	25,604
EHS Expansion	US Dept. of Health & Human Services	8/31/17	2,239,600
EHS Expansion	US Dept. of Health & Human Services	8/31/18	2,531,996
EHS Expansion T & TA	US Dept. of Health & Human Services	8/31/17	55,000
EHS Expansion T & TA	US Dept. of Health & Human Services	8/31/18	55,000
EHS Expansion USDA	TN Dept. of Human Services	9/30/17	59,743
EHS Expansion USDA	TN Dept. of Human Services	9/30/18	59,743
Community Services Block		5/00/10	00,140
Grant	TN Dept. of Human Services	3/31/18	798,900
Community Services Block		0/01/10	100,000
Grant	TN Dept. of Human Services	9/30/18	798,900
Low Income Home Energy	The Dept. of Fidman Services	9/30/10	198,900
Assistance Program	TN Housing Development Agency	6/30/18	3,517,465
Low Income Home Energy		0/30/10	3,317,405
Assistance Program/WAP	TN Housing Development Agency	9/30/17	366,007
Low Income Home Energy		9/30/17	300,007
Assistance Program/WAP	TN Housing Dovelopment Ageney	9/30/18	189,111
Weatherization Assistance	TN Housing Development Agency	9/30/10	109,111
	TN Housing Development Agency	6/30/18	235,891
Program (WAP) Protective Service		0/30/10	235,891
	TN Dept. of Human Sanvison	5/31/18	225.259
Homemaker Program Protective Service	TN Dept. of Human Services	5/31/10	225,358
	TN Dept. of Human Carriage	0/20/49	112.000
Homemaker Program	TN Dept. of Human Services	9/30/18	113,000
Nutrition Services for the Elderly	South Control TN Dovelopment Ag	6/30/18	1 204 028
,	South Central TN Development Ag.		1,294,028
Community Corrections	TN Dept. of Corrections	6/30/18	533,666
ludicial Advacate	Office of Criminal Justice Drearsma	6/20/49	65.000
Judicial Advocate	Office of Criminal Justice Programs	6/30/18	65,000
Recovery Court Lawrence	Dept. of Mental Health & Substance	C/20/40	70.000
County	Abuse	6/30/18	70,000
Recovery Court Lincoln	Dept. of Mental Health & Substance	C/20/40	70.000
County	Abuse	6/30/18	70,000
Senior Community Service		0/00/40	050.000
Project (Title V)	Senior Service America, Inc.	6/30/18	659,883
Retired Senior Volunteer	Corp. for National & Community Sorvice	0/00/40	00 700
Program (RSVP).	Corp. for National & Community Service	6/30/18	36,702
Foster Grandparent	Corp. for Notional & Community Convict	0/00/40	
Program	Corp. for National & Community Service	6/30/18	277,062
TN Emergency Food			
Assistance Program	TN Dept. of Agriculture	9/30/17	98,000
TN Emergency Food			
Assistance Program	TN Dept. of Agriculture	9/30/18	94,000

14

## Financial Report by Contract cont'd Through June 30, 2018

#### **Performance Based Programs**

Program	Contract Year End	YTD Receipts (Cash Basis)	YTD Actual Expenditures (Cash Basis)
Alcohol & Drug Safety	6/30/18	12,925.00	12,925.00
Recovery Court Fees – Lawrence County	6/30/18	17,354.55	12,500.00
Recovery Court Fees – Lincoln County	6/30/18	4,572.81	-
MRT Training	6/30/18	2,430.00	3,395.31
Ensure Services	6/30/18	64,700.00	52,957.00
Bedford Imagination Library	6/30/18	50,814.00	25,148.00
Homemaker Services	6/30/18	279,850.00	296,944
SCHRA Food Service Operation	6/30/18	1,028,519	1,021,620
DNA Services	6/30/18	(161)	(161)
Catering	6/30/18	106,125	87,750
Community Representative Payee Program			
(Admin)	6/30/18	117,037	110,156

#### Administrative Cost Allocation by Center

Cost Center	Funding Source	Fiscal Year End	Annual Budget	YTD Budget	YTD Actual Expenditures (Cash Basis)
Executive	Agency	6/30/18	678,286	678,286	690,177
Fiscal	Agency	6/30/18	609,982	609,982	576,976
Building	Agency	6/30/18	261,716	261,716	265,405
Technology	Agency	6/30/18	92,364	92,364	91,585

Financial Reports submitted by: Amy Ezell Finance Director

This statement is prepared on the cash basis; it does not include payables or receivables at June 30, 2018.

\_\_\_\_\_

## **NUTRITION SERVICES FOR THE ELDERLY**

#### CONGREGATE MEALS

#### Sara Brown, Program Director

STAFF: 41 FUNDING SOURCE: SCTDD/TCOA and participant contributions MEALS SERVED: 82,958

**PROGRAM OBJECTIVE:** To help the frail and elderly individuals aged 60 or over eat adequately by providing a noon-time meal in a congregate or home delivered setting. The development of skills and/or knowledge to help the elderly select and prepare nourishing and well-balanced meals is also of primary concern. The program is committed to insuring the dignity of every person and underlining their importance through continued social contact and activities which minimize the need for institutionalism in nursing homes or other comparable facilities.

**SERVICES PROVIDED:** Meals were served at 21 nutrition meal sites. The following is a break-out by county of meals served:

County Meals	County Meals
Bedford	Lincoln
5,341	6,079
Coffee	Marshall
12,664	4,478
Franklin	Maury
5,495	7,561
Giles	Moore
4,038	2,941
Hickman	Perry
1,825	10,176
Lawrence	Wayne
11,301	5,304
Lewis	TOTAL
5,755	82,958



**PARTICIPANT ELIGIBILITY:** A person 60 or older, the spouse of the person or a disabled dependent of a person 60 years old, regardless of their age, are eligible to participate in Nutrition services.

**ACCOMPLISHMENTS:** Supplemented food to meal sites, Volunteer Appreciation Days, Foster Grandparent Program meetings, and served Head Start.

## **NUTRITION SERVICES FOR THE ELDERLY**

#### HOME DELIVERED MEALS

#### Sara Brown, Program Director

**STAFF:** 41 **BUDGET:** Based on unit reimbursement of \$5.94 hybrid (cold) meals; \$6.93 hot meals **FUNDING SOURCE:** South Central TN Development District/TCOA and

participant contributions

MEALS SERVED: 58,972

**PROGRAM OBJECTIVE:** To help the frail and elderly individuals aged 60 or over eat adequately by providing a noon-time meal in a home delivered setting. The development of skills and/or knowledge to help the elderly select and prepare nourishing and well-balanced meals is also of primary concern. Meals are provided to



those who have limited mobility which may impair their capacity to shop and cook for themselves. The program is committed to insuring the dignity of every person and underlining their importance through continued social contact and activities which minimize the need for institutionalism in nursing homes or other comparable facilities.

**SERVICES PROVIDED:** Home Delivered Meals

County	County
Meals	Meals
Bedford	Lincoln
3,026	4,647
Coffee	Marshall
7,056	8,322
Franklin	Maury
3,089	8,353
Giles	Moore
4,965	674
Hickman	Perry
2,494	2,220
Lawrence	Wayne
6,942	4,278
Lewis	TOTAL
2,906	58,972

**VOLUNTEERS** 

are a vital part of our Home-Delivered Meal Program and the success of the program would not be possible without them!

### HOME & COMMUNITY BASED PROGRAM (OPTIONS)

#### CAREGIVER, OPTIONS, LONG TERM CARE CHOICES HOME DELIVERED MEALS

#### Sara Brown, Program Director

#### PROGRAM STAFF: 41

**BUDGET:** Based upon a unit reimbursement of \$5.94 hybrid (cold) meals; \$6.93 hot meals **FUNDING SOURCE:** South Central TN Development District, AmeriGroup, AmeriChoice, and Blue Care

**PROGRAM OBJECTIVE:** To help the frail and disabled aged 18 years or older to eat adequately. The program provides a noon-time meal in a home delivered setting. The program is committed to insuring the dignity of every person and underlining their importance through continued social contact and activities. This helps minimize the need for institutionalism in nursing homes or other comparable facilities.

PROGRAM ELIGIBILITY: A person 18 years of age or older who has limited mobility that may impair their ability to cook for themselves.

**SERVICES PROVIDED:** The following charts show the number of home-delivered meals that were provided through June 30, 2018:

OPTIONS	MEALS
Bedford	752
Coffee	1,725
Franklin	841
Giles	954
Hickman	436
Lawrence	2,517
Lewis	978
Lincoln	475
Marshall	3,103
Maury	2,963
Moore	0
Perry	527
Wayne	881
TOTAL	16,152

CAREGIVER	MEALS
Bedford	0
Coffee	0
Franklin	0
Giles	0
Hickman	0
Lawrence	26
Lewis	0
Lincoln	0
Marshall	0
Maury	44
Moore	0
Perry	0
Wayne	219
TOTAL	289

#### "VOLUNTEERS ARE NOT PAID – NOT BECAUSE THEY ARE WORTHLESS, BUT BECAUSE THEY ARE PRICELESS" UNKNOWN

#### **OPTIONS cont'd**

LONG TERM CARE CHOICES	MEALS
Bedford	2,045
Coffee	3,686
Franklin	715
Giles	2,206
Hickman	261
Lawrence	4,048
Lewis	974
Lincoln	1,687
Marshall	1,130
Maury	4,070
Moore	108
Perry	1,873
Wayne	854
TOTAL	23,657

#### PRIVATE PAY PROGRAM

The Nutrition Program provides a hot, nutritious, noon-time meal to individuals for a fee without limited qualifications. These meals can be delivered to your home or place of business.

**ENSURE PROGRAM:** Ensure is available by the case in assorted flavors to the public at a discounted price. Not to be resold.



**CATERING SERVICE:** The Nutrition Program offers professional catering services to help generate enough income to purchase equipment as needed and to help sustain the Nutrition Program at five days a week. The catering dollars pay for the cost of food, utility maintenance and labor cost of each job. The remaining money goes back into the program. Without

the additional dollars, the Nutrition Congregate Program would only be in operation four days a week. This would mean that 1850 – 2000 meals per month would be cut and create a higher number of seniors going hungry in our communities. We strive hard to continue keeping seniors fed and in their homes instead of an institution of some sort.

We provide catering services at your location from weddings, receptions, school banquets, proms, private parties, to clubs and individuals, etc. in a professional manner and SCHRA also has a conference room available for your event at the central office in Fayetteville, TN, if needed.

For catering services please contact the Nutrition Department at 931-433-7182, ext.138 or ext. 145 or 1-800-221-2642, ext. 138 or 145. We except PayPal.

### HOMEMAKER SERVICES

TITLE III-B HOMEMAKER, OPTIONS, FAMILY CAREGIVER, CHOICES, LONG-TERM CARE, & PERSONAL CARE

#### **Cindy Campbell, Program Director**

SUPPORT STAFF: Donna Ward PROGRAM STAFF: 20 BUDGET: per unit reimbursement rate FUNDING SOURCE: South Central TN Development District, AmeriGroup, AmeriChoice, BlueCare

**CLIENTS:** 123

**PROGRAM OBJECTIVE:** To provide homemaker, respite and/or personal care services to individuals 60 and over or who are disabled or incapacitated but wish to remain in their homes.



These services may comprise basic housekeeping tasks, assist with bathing and more as determined by the SCTDD/AAAD.

**SERVICES PROVIDED:** The chart on the next page is a report of activities and services for the year on the Options Programs, National Family Caregiver Programs, Title IIIB Homemaker and the Choices Program. These programs provide homemaker, personal care assistance, attendant care and respite sitter care to the frail elderly and adults with disabilities in our area. The chart also reflects the total clients served and units of service (hours) provided for each service.

**PARTICIPANTS ELIGIBILITY:** Individuals 60 years of age or an adult 18 years of age and older with a disability who is at risk of losing his or her independence is eligible for the program following an in depth assessment through the SCTDD/AAAD.

## PRIVATE PAY HOMEMAKER SERVICES are available.

This service provides light housekeeping and respite sitter services, on a fee basis, with no limiting qualifications. Call 931-433-7182, ext. 120 or 1-800-221-2642, ext.120, for prices and more information.

#### 2016-2017 HOMEMAKER SERVICES

	State F Home		State Fur Personal		Title I Homerr		NFCS Homema		NFCS ersonal (		Choic ersonal C		Choices ndant Ca	s C are In-hon	choices ne Respit	te
County	Clients	Hours	Clients	Hours	Clients	Hours	Clients	Hours	Clients	Hours	Clients	Hours	Clients	Hours	Clients	Hours
	_															
Bedford	5	179	4	184	2	207	1	48								
Coffee			1	78							1	155.5	1	918.5	1	3
Franklin	6	266	1	33												
Giles	8	530.5	1	49	1	98	2	73	1	42	1	507.5				
Hickman	3	250			5	511	1	14								
Lawrence	13	821	1	29	3	236	5	385	1	24						
Lewis	5	254	3	188	2	81	3	394								
Lincoln	4	292			2	184	5	571	1	23	10	2261.5	4	3193	3	164
Marshall																
Maury																
Moore																
Perry	1	112			1	78	2	51								
Wayne	2	219			1	76.5	5	403								
Total																
Clients	47		11		17		24		3		12		5		4	
Total Hours		2923.5		561		1471.5		1939		89		2924.5		4111.5		167

## FOSTER GRANDPARENT PROGRAM

#### Kathie Larsen, Program Director

**PROGRAM STAFF:** June Kerrin **FUNDING SOURCE:** Corporation for National & Community Service **VOLUNTEERS:** 64



**PROGRAM OBJECTIVE:** Foster Grandparents are role models, mentors, and friends to children with exceptional needs. The program provides a way for volunteers age 55 and over to stay active by serving children and youth in their communities.

SERVICES PROVIDED: Volunteers (foster grandparents) help children learn to read and provide one-on-one tutoring, mentor troubled teenagers or children with disabilities and help children who have been abused or neglected. All one needs to join is the ability to give the kind of comfort and love that sets a child on the path toward a successful future.

COUNTY	VOLUNTEERS	CHILDREN
Bedford	0	0
Coffee	2	8
Franklin	3	16
Giles	4	15
Hickman	0	0
Lawrence	13	27
Lewis	0	0
Lincoln	23	48
Marshall	2	9
Maury	0	0
Moore	0	0
Perry	0	0
Wayne	17	46
Total	64	169

Foster Grandparents and children served are as follows:



**PROGRAM ELIGIBILITY:** Applicants must be at least 55 years old, willing to serve an average of 20 hours per week and meet 200% income guidelines. Persons with disabilities are welcome to serve. Volunteers receive a modest tax-free allowance or stipend and an annual physical exam.

**ACCOMPLISHMENTS:** In our Head Start and public schools, per the 169 pre/posttest that was administered by site staff to the children being served by the FGP volunteers, 158 children showed improvement. Children showed improvement in self-concept, self-control, cooperation, social relationship, and knowledge of families and communities. Four children participated with a FGP volunteer in a faith based school, with one-on-one tutoring and showed improvement per their pre/posttest, administered by site staff. Foster Grandparent volunteers served a total of 61,168 hours in our schools and Head Start programs.

### **RETIRED SENIOR VOLUNTEER PROGRAM (RSVP)**

#### Kathie Larsen, Program Director

PROGRAM COORDINATOR: Donna Ward **STAFF:** 2 FUNDING SOURCE: Corporation for National & Community Service **VOLUNTEERS:** 75

**PROGRAM OBJECTIVE:** The Retired Senior Volunteer Program is a locally run, federally legislated grant program which provides opportunities for retired persons 55 and older to serve their communities in volunteering on a regular basis.

SERVICES PROVIDED: RSVP offices are located in Bedford, Coffee, Franklin, Lincoln, and Moore counties. Services being provided by volunteers are meal delivery for the elderly homebound, telephone reassurance program for shut-ins living alone, and supporting veterans

COUNTY	VOLUNTEERS	<b>CLIENTS SERVED</b>
Bedford	32	19
Coffee	3	9
Franklin	20	20
Lincoln	19	18
Moore	1	4
TOTAL	75	70



ACCOMPLISHMENTS: Enrolled 74 volunteers who currently serve 70 clients. Sites have been established in five (5) counties of our service area. In July 2018, we received a new three-year grant.

> "The best way to find yourself, is to lose yourself in the service of others."

Ghandi

### SENIOR COMMUNITY SERVICE EMPLOYMENT PROGRAM (TITLE V Older Worker Program)

#### Pamela Morris, Program Director

STAFF: 4 FUNDING SOURCE: Senior Service America, Inc. CLIENTS: 151



**PROGRAM OBJECTIVE:** The South Central Human Resource Agency's Senior Service America, Inc. (SSAI) Title V Program is designed to assist economically disadvantaged people age 55 and over by providing immediate supplemental income, work experience and training at an approved training site, with an immediate goal of more permanent, unsubsidized employment. The program also is dedicated to strengthening families, communities, and our nation by providing older and disadvantaged individuals with opportunities to learn, work, and serve others.

**SERVICES PROVIDED:** The South Central Human Resource Agency SSA/Title V Program serves a twelve (12) county area with an allocated slot level of 78 clients for program year 2017-18 with slots assigned based on Census figures within our service area. We are also serving four (4) additional counties outside of the SCHRA area: Bledsoe, Grundy, Marion, and Sequatchie. Title V clients who cannot immediately be placed into an unsubsidized job receive assistance on finding a job and/or are assigned to eligible non-profit and government agencies for approximately 20 hours of work per week. In these assignments, clients receive valuable work experience and skill training while assisting their host agency in delivering essential community services. They also receive supportive services and training designed to prepare them for unsubsidized employment in the private sector.

<b>CLIENTS SER</b>		ГҮ:		
Dedferd	10	Lincoln	10	
Bedford	13	Lincoln	12	
Bledsoe	15	Marion	15	
Coffee	16	Marshall	12	
Franklin	11	Maury	9	
Giles	10	Moore	1	
Grundy	11	Perry	0	
Lawrence	11	Sequatchie	3	
Lewis	5	Wayne	7	
		TOTAL	151	

**CLIENT ELIGIBILITY:** Clients must be age 55 or above, be a legal resident of the county in which they apply, and be capable of performing tasks involved in the community service employment assignment as stated in the training site description, and must be economically disadvantaged, as determined by the current federally established poverty guidelines - 125% scale.

Most clients are older women, many of whom have been recently widowed or divorced, have little recent work experience outside the home, and are frightened by the prospect of needing to compete for a job just to make ends meet. They are part of a generation that is too proud to accept public assistance and that understands what it means to work hard and do your best. While all need financial assistance, many clients also long for the social interaction - - the chance to continue learning and possibly start a new career and the opportunity to make a real difference in their communities.

**ACCOMPLISHMENTS:** 2017-2018 program year began with high hopes of making all of our goals. By the end of the  $2^{nd}$  quarter, Senior Service America, Inc. asked us to shift our attention to exceeding our service goal levels beyond what was required to assist in increasing the over-all numbers for participants served. With that incentive, we began clearing our waiting list of all participants that qualified for the program, enrolling them, and placing them into host agencies across all of our counties. Our project goal was to enroll 47 qualified participants and we exceeded that goal by enrolling 51. Our end-of-year goals were as follows: Service Level – 103%; Unsubsidized Employment – 33.3%; and Most-In-Need Goal – 104.1%.

We are looking forward to this new program year by increasing our enrollments, getting participants into unsubsidized jobs and serving out most-in-need participants while meeting all of our goals.

## Hire an older Worker today!

You will be glad you did.

## LOW INCOME HOME ENERGY ASSISTANCE

#### Sara Brown, Program Director

ASSISTANT PROGRAM DIRECTOR: Dee Dee Sneed PROGRAM COORDINATOR: Vanessa Sweet FUNDING SOURCE: TN Housing Development Agency HOUSEHOLDS SERVED: 5,303 energy program; 2,060 crisis/emergency program



**PROGRAM OBJECTIVE:** To provide assistance to elderly, handicapped and low-income persons with energy used to heat their homes through financial assistance to offset a portion of the cost. Priority for assistance is given to the lowest of income. Priority points are used to determine the amount of payment.

#### LIHEAP SERVICES PROVIDED:

	Crisis Assistance		Energy A	ssistance	Total Crisis & Energy		
County	Applications	\$ Payments	Applications	\$ Payments	Applications	<b>\$</b> Payments	
Bedford	215	86,927.68	542	208,122.57	757	295,050.25	
Coffee	255	102,034.33	617	244,831.43	872	346,865.76	
Franklin	131	54,385.08	496	200,400.00	627	254,785.08	
Giles	196	72,481.18	390	139,860.20	586	212,341.38	
Hickman	160	65,169.70	358	138,702.85	518	203,872.55	
Lawrence	241	95,100.00	548	200,775.00	789	295,875.00	
Lewis	105	42,828.68	317	125,842.78	422	168,671.46	
Lincoln	212	88,675.98	545	218,468.67	757	307,144.65	
Marshall	68	21,600.00	266	80,539.84	334	102,139.84	
Maury	333	113,700.00	512	162,275.23	845	275,975.23	
Moore	15	5,850.00	85	33,600.00	100	39,450.00	
Perry	29	12,450.00	140	55,712.45	169	68,162.45	
Wayne	100	40,930.00	487	192,244.79	587	233,175.59	
Total	2,060	802,133.43	5,303	2,001,375.81	7,363	2,803,509.24	

**Energy and Crisis Assistance** is provided to eligible households through payment to a utility company or propane company.

**PARTICIPANT ELIGIBILITY:** In addition to general eligibility requirements at 150% of the federal poverty guidelines, applicants must be responsible for their own energy costs.

## COMMUNITY SERVICES BLOCK GRANT

#### Sara Brown, Program Director

ASSISTANT PROGRAM DIRECTOR: Dee Dee Sneed CLIENT ADVOCATES: 23 FUNDING SOURCE: Department of Human Services CLIENTS SERVED: 1,160 Households; 1,791 Individuals



**PROGRAM OBJECTIVE:** To provide a wide range of services and activities which will have a measurable and potentially major impact on poverty in the community. The Community Services Block Grant insures access to programs and services by elderly, handicapped and low-income persons through Neighborhood Service Centers in each of our thirteen counties where experienced personnel assist in meeting the needs of the low income population.

#### **SERVICES PROVIDED:**

**Health & Social/Behavioral Development** – Home Delivered Meals, Companionship Assistance, Prescription Assistance, Medical Assistance, Vision Assistance, Dental Assistance, QMB-SLMB, referral to SHIPP, transportation to doctor (elderly and disabled only)

**Housing** – Requires eviction notice/late notice/cut-off notice – clients living in public housing do not qualify for rental assistance; emergency assistance for elderly or disabled only.

**Income, Infrastructure, and Asset Building** – provides assistance to those that need help with household budgeting

**Self Sufficiency** – provides case management to clients to achieve self-sufficiency through comprehensive education, goal-oriented action and guidance.

**Employment** – provides assistance to individuals seeking employment such as resume preparation. Each office maintains a current list of job openings in their county and surrounding counties.

**Information & Referral** – provides individuals in need of assistance. If SCHRA provides the service, staff will be able to provide the information and assist them in getting the services. Staff are familiar with other resources in the community and will try to make referrals in order to meet their needs.

**PARTICIPANT ELIGIBILITY** – direct services to clients, except information and referral, have an income eligibility requirement of 125%. A need for services must be established according to the individual or household circumstances.

#### **CSBG SERVICES PROVIDED:**

	Health & Social Behavioral Development	Housing	Income Infrastructure & Asset Building	Employment	Services Supporting Multiple Domains
County	Meal - Companions Health	Crisis	In-Come Management	Employment Assistance	Self-Sufficiency
Bedford	1440	6	6	1	188
Coffee	777	0	4	0	93
Franklin	1010	2	0	0	125
Giles	620	0	2	0	101
Hickman	610	9	0	1	75
Lawrence	957	11	10	5	150
Lewis	973	1	0	1	116
Lincoln	150	13	0	0	12
Marshall	716	0	2	1	74
Maury	1237	5	3	0	153
Moore	324	5	5	0	43
Perry	351	0	0	0	54
Wayne	685	0	0	1	68
ΤΟΤΑΙ	9,850	52	32	10	1,252

\_\_\_\_\_

#### CSBG SERVICES PROVIDED cont'd:

	Linkages	EFAP Commodities	Volunteers		EFAP Commodities Unduplicated HH
County	I & R's - WAP	HH Served	Total # Volunteers	Volunteer hours	Commodities
Bedford	5798	816	24	314.5	285
Coffee	7622	1306	13	187	290
Franklin	4975	719	12	134	303
Giles	4019	508	12	160	210
Hickman	4252	442	14	211	258
Lawrence	3331	965	15	171	245
Lewis	3382	820	12	96	258
Lincoln	1429	1123	10	113.5	322
Marshall	3592	511	16	183.5	127
Maury	1337	435	11	167	119
Moore	763	251	7	67	71
Perry	1881	268	11	138	115
Wayne	2576	845	10	95	291
ΤΟΤΑΙ	44,957	9,009	167	2,037.5	2,894

## SSBG/PROTECTIVE SERVICE HOMEMAKER

#### Sara Brown, Program Director

 PROGRAM COORDINATOR: Kenneth Hughes
 PROGRAM STAFF: 7 (stationed in Bedford, Coffee, Hickman, Lincoln, Lawrence Marshall and Maury counties, but covers all 13 counties.)
 FUNDING SOURCE: Department of Human Services
 CLIENTS: 123



**PROGRAM OBJECTIVE:** To provide supportive services to adults (APS cases) who have been threatened with abuse, neglect, or exploitation, are unable to meet ADL's and require services in order to remain in home to prevent this from occurring.

**SERVICES PROVIDED:** Homemakers focus on activities which the client can no longer do for themselves and which are necessary for the client to remain at home including emotional support and encouragement during periods of loneliness and depression. Services are directed at teaching homemaking and daily living skills to these individuals.

Services provided include the following:

	ADULT PROTECTIVE SERVICE CASES										
COUNTY	CASES	CLIENTS	HRS. OF SERV. UNITS	COUNTY	CASES	CLIENTS	HRS. OF SERV. UNITS				
Bedford	13	13	572.00	Lincoln	07	07	497.50				
Coffee	18	18	975.50	Marshall	05	05	269.25				
Franklin	15	15	1224.00	Maury	15	15	292.25				
Giles	09	09	281.00	Moore	00	00	0.00				
Hickman	10	10	439.50	Perry	04	05	373.50				
Lawrence	07	07	295.50	Wayne	07	07	291.50				
Lewis	12	12	224.50	TOTAL	122	123	5736.00				

#### 

**PARTICIPANT ELIGIBILITY:** Eligibility is determined by the DHS caseworker. Need is established when an individual or family is experiencing a specific personal or social problem for which homemaker services is deemed to be the appropriate service.

## WEATHERIZATION ASSISTANCE PROGRAM

#### Sara Brown, Program Director

PROGRAM COORDINATOR: Debbie Hopkins STAFF: 2 FUNDING SOURCE: Tennessee Housing Development Agency CLIENTS SERVED: 30



Weatherization Works

**PROGRAM OBJECTIVE:** To improve energy efficiency and reduce energy costs of low income households by applying required materials to each unit.

During the year, all 194 weatherization applications were updated for eligibility. Our FY'18 contract stated we were to weatherize 34 homes before June 30, 2018 and our budget only allowed us to do 30 units.

COUNTY	#OF	MATERIAL	LABOR	HEALTH	PENALTY	TOTAL	WAP/LIHEAP	FINAL
	JOBS			&				
				SAFETY				
Bedford	4	\$12,053.00	\$8,667.00	\$3,505.00		\$24,225.00	\$22,755.00	\$46,980.00
Coffee	4	12,052.00	9,713.00	1,665.00		23,420.00	24,560.00	47,980.00
Franklin								
Giles	2	7,805.00				7,805.00	11,805.00	19,610.00
Hickman	3	6,096.00	928.00	3,595.00		10,619.00	12,025.00	22,644.00
Lawrence	3	9,156.00	3,890.00	700.00		13,746.00	17,515.00	31,261.00
Lewis	1	4,288.00				4,288.00	9,800.00	14,088.00
Lincoln	3	11,067.00	7,639.00			18,706.00	19,218.00	37,924.00
Marshall	2	6,740.00	1,730.00			8,470.00	16,112.00	24,582.00
Maury	5	19,935.00	2,216.00	2,255.00	-\$100.00	24,306.00	30,825.00	55,131.00
Moore	1	1,835.00	1,835.00			3,670.00	1,743.00	5,413.00
Perry								
Wayne	2	11,462.00				11,462.00	15,475.00	26,937.00
TOTAL	30	\$102,489.00	\$36,618.00	\$11,710.00	-\$100.00	\$150,717.00	\$181,833.00	\$332,550.00

**PROGRAM ELIGIBILITY:** Meet 200% of Federal Poverty Guidelines. Own or rent a dwelling which needs improvement to lower energy costs.



#### DO A LITTLE, SAVE A LOT.

Everything you do, no matter how small, can add up to BIG savings and keep you warmer in the winter and cooler in the summer such as caulking around windows to weather-stripping around doors.

### COMMUNITY REPRESENTATIVE PAYEE PROGRAM

#### **Teresa Swafford, Program Director**

PROGRAM COORDINATOR: Terry McGehee STAFF: 2 FUNDING SOURCE: Client fees TOTAL CLIENTS: 294 BENEFITS OVERSEEN: \$2,458,402.22

**PROGRAM OBJECTIVE:** The Payee Program offers money management services to assist persons who are incapable of budgeting, paying routine bills, and keeping track of financial matters.

**ELIGIBILITY:** Persons must receive Social Security, VA or some type of disability benefit. The recipient must be certified by a physician to be incapable of money management.

	IVGU.						
Bedford	31	Moore	03	Grundy	03	Rutherford	03
Coffee	35	Perry	03	Hamilton	01	Sequatchie	01
Franklin	26	Wayne	13	Kentucky	01	Shelby	01
Giles	20	Appling,GA	01	Knoxville	02	Sumner	02
Hickman	07	Arkansas	01	Macon	01	Williamson	01
Lawrence	46	Carroll	01	Madison, AL	01		
Lewis	05	Davidson	07	Merrimack	01		
Lincoln	25	Decatur	01	Montgomery	01		
Marshall	14	Dekalb	01	Putman	01		
Maury	30	Dickson	02	Rowan, NC	02	TOTAL	294

#### Clients Served:

#### **CRPP GOALS:**

- Ensure client funds are being used for their current needs or to be saved if not needed at this time.
- Ensure the client continues to meet eligibility requirements for disability benefit payments.
- Develop and implement a monthly budget to ensure fund availability throughout each month.
- Collaborate with other agencies to ensure the client is receiving appropriate services.

## EMERGENCY FOOD ASSISTANCE PROGRAM

#### **Commodities**

#### Dee Dee Sneed, Program Director

**STAFF:** 2 **FUNDING SOURCE:** Tennessee Department of Agriculture **DUPLICATED HOUSEHOLDS:** 10,168 (July 2017– June 2018)

**PROGRAM OBJECTIVE:** The South Central Human Resource Agency contracts with the Tennessee Department of Agriculture to distribute donated food items to households living in the 13 county service area.

**PROGRAM ELIGIBILITY:** Eligible households are defined as those households meeting one of the following requirements: 1) fall at or below 150% of the federal poverty guidelines; 2) proof of assistance programs such as SNAP, TANF, SSI, Families First, Public Housing, and Low Income Heating Energy Assistance Program.

The Commodity Program fiscal year is October 1 – September 30.

This program utilizes 400+ volunteers with a total 2,038 volunteer hours at the distribution sites.

#### SERVICES PROVIDED:

COUNTY	CLIENTS (duplicated)	TOTAL \$ AMOUNT DISTRIBUTED BY SCHRA	
Bedford	1,048	25,019.97	
Coffee	1,015	26,772.71	
Franklin	1,142	27,878.69	
Giles	614	14,738.08	_
Hickman	883	21,653.48	1.1
Lawrence	965	25,294.43	
Lewis	820	19,900.06	
Lincoln	1,123	28,301.93	-
Marshall	393	12,979.30	
Maury	435	11,118.06	
Moore	267	7,444.14	
Perry	370	14,612.75	
Wayne	1,093	20,829.51	
TOTAL	10,168	\$256,543.11	

TOTAL UNITS OF FOOD RECEIVED BY SCHRA JULY 2017–JUNE 2018: 288,152 AT A VALUE OF \$245,555.12



### <u>ALCOHOL/DRUG SAFETY EDUCATIONAL PROGRAM-</u> <u>Prime for Life</u>

#### Rebekah Provost-Emmons, Program Director

INSTRUCTOR: Jim Beck STAFF: 2 FUNDING SOURCE: Local Performance Based PARTICIPANTS: 88

**PROGRAM OBJECTIVE:** The Tennessee State Law (T.C.A. section 55-10-403) requires all persons convicted of driving under the influence of alcohol and other intoxicating drugs to receive a minimum of 12 hours of education pertaining to substance abuse and their ability to drive. A licensed DUI School is an early intervention program that provides screening, assessment, and education for individuals convicted of driving under the influence of alcohol and/or other drugs. The program helps individuals who want to have their driver's license reinstated or are court ordered to participate in a DUI school program. DUI schools in Tennessee must teach The Prime for Life curriculum, an evidence-based, early intervention program. The curriculum leads students through the process of self-evaluation and personal reflection, helping prevent future substance abuse problem from occurring,

**SERVICES PROVIDED:** SCHRA has established Prime for Life classes in Hickman, Lawrence and Marshall Counties. The class is held in Centerville on the first Saturday of each month; in Lawrenceburg on the second Saturday of the month; in Lewisburg on the third Saturday of the month.

CLASS ATTENDEES: Hickman - 11; Lawrence - 46; Marshall - 31 - Total 88



## SCHRA JUSTICE SERVICES

### Community Correctons Program

### **Rebekah Provost-Emmons, Program Director**

CASE OFFICER 3: Vicki Davenport, CASE OFFICERS: Andrea Cordova, Tiffany Hayden, Stephen Gannaway, Stephanie Sims, Jennifer Walsh, Travis Wilson PROGRAM SPECIALIST: Sharon Medley FUNDING SOURCE: Tennessee Department of Corrections

**PROGRAM OBJECTIVE:** The Community Corrections Program is a program established by the Tennessee Legislature and administered through the Tennessee Department of Correction. Community Corrections is an alternative to incarceration for non-violent felony offenders designed to alleviate the overcrowding of prisons and jails and provide wrap-around interventions to reduce recidivism and increase public safety. The SCHRA Community Correction Program serves the Circuit Courts of the 14<sup>th</sup> Judicial District – Coffee County, the 17<sup>th</sup> Judicial District – Bedford, Lincoln, Moore, and Marshall Counties, and the 22<sup>nd</sup> Judicial District – Giles, Lawrence, Maury, and Wayne Counties.

**SERVICES PROVIDED:** Case Officers provide court-ordered supervision for nonviolent felony offenders. This includes referral and linkage to ancillary and wraparound services as indicated, including substance use and mental health assessments and treatment. Clients may also be referred for assistance with housing, employment, education, and healthcare.

The following amounts were generated by Community Corrections clients in FY'18:

50
30
23
76
00



**PARTICIPANT ELIGIBILITY:** Participants are sentenced to the program by the presiding judges in the Circuit Courts within the Judicial Districts served based on eligibility guidelines as established under Tennessee Code Annotated 40-36-106 et seq.

# LINCOLN COUNTY RECOVERY COURT

### Rebekah Provost-Emmons, Program Director

**PROGRAM COORDINATOR:** Tony Patterson

**PRESIDING JUDGE:** The Honorable N. Andrew Myrick

**FUNDING SOURCE:** Tennessee Department of Mental Health and Substance Abuse Services

A one (1) year implementation grant was awarded with a start date of July 1, 2017. This grant provides funding for a Program Coordinator and Recovery Court Program implementation.

### **Mission Statement:**

The mission of the Lincoln County Recovery Court is to enhance public safety and improve the overall quality of life in the community by addressing the need of nonviolent offenders whose criminality is a result of substance use through the provision of intensive judicial oversight and holistic treatment that will increase offender accountability, reduce community costs, and return offenders to healthy, sober, and productive lives.

### Target Population:

The Lincoln County Recovery Court actively seeks candidates who are permanent residents of Lincoln and surrounding counties, are eighteen (18) years of age or older, are currently charged with an offense in Lincoln County General Sessions Court, present a history of substance use, non-violent offenses, and/or a self-report of alcohol and/or illegal/prescription drug usage.

### Eligibility and Screening:

The Judge, District Attorney, defense bar, or probation office may refer a potential participant out of Lincoln County General Sessions Court. Eligibility requirements are as follows: must voluntarily agree to enter the Recovery Court Program, must be eighteen (18) years of age or older, candidate must not be a violent offender, must be potential agreement among sentencing Judge, District Attorney General's office, and the Defense Counsel, that Recovery Court would be an appropriate option, must self-report a history of substance misuse, must have all legal matters, and cannot have an acute mental disorder where symptom severity could inhibit successful completion of the program.

Active Participants: 9; Number of Screening Assessment: 12; Number of Referrals: 13

## 22<sup>ND</sup> DISTRICT RECOVERY COURT – LAWRENCE COUNTY

### Rebekah Provost – Emmons, Program Director

**PROGRAM COORDINATOR:** Tamara Robinson

**PRESIDING JUDGE:** The Honorable David Allen

**FUNDING SOURCE:** Tennessee Department of Mental Health and Substance Abuse Services

A nine (9) month planning and implementation grant was awarded with a start date of October 1, 2017. This grant provides funding for a Program Coordinator and Recovery Court Program implementation.

### **Mission Statement:**

The mission of the 22<sup>nd</sup> Judicial Recovery Court at Lawrence County is to improve public safety in our community and to help restore criminal offenders to becoming productive members of society, through the use of judicial supervision, substance abuse treatment, and intensive case management.

#### Target Population:

The 22<sup>nd</sup> Judicial District Recovery Court at Lawrence County actively seeks participants who are permanent residents of the 22<sup>nd</sup> Judicial District, are eighteen (18) years of age or older currently charged with an offense in Circuit Court, and who presents with illegal/unhealthy behavior related to substance abuse issues. The program is voluntary.

### Eligibility and Screening:

The Judge, District Attorney, defense bar, or probation office may refer a potential participant out of the 22<sup>nd</sup> District Recovery Court. Eligibility requirements are as follows: must voluntarily agree to enter the Recovery Court Program, must be eighteen (18) years of age or older, candidate must not be a violent offender, must be potential agreement among sentencing Judge, District Attorney General's office, and the Defense Counsel that Recovery Court would be an appropriate option, must self-report a history of substance abuse misuse, must have all legal matters, and cannot have an acute mental disorder where symptom severity could inhibit successful completion of the program.

Active Participants: 3; Number of Screening Assessment: 3; Number of Referrals: 3

## JAG PRE-RELEASE CASE MANAGER

### Rebekah Provost-Emmons, Program Director

**CASE MANAGER:** SheilaJo McBryant

**FUNDING SOURCE:** Tennessee Office of Criminal Justice Programs, Justice Assistance Grant

A three (3) year JAG grant was awarded with a start date of July 1, 2017. These funds will allow for the provision of "in-house" pre-release case management services to offenders within a minimum of 60 days prior to release.

### **Mission Statement and Target Population:**

Pre-Release Case Management Program links individuals incarcerated in the Lincoln County jail with evidence-based programs and resources before they are released as well as providing post-release linkage to wrap-around services in the community where applicable. This service provides the opportunity for each inmate participating to become productive citizens which, in turn, reduces the recidivism rates and ultimately creates a safe environment for all in our community.

### Services Provided:

An intake, assessment, and release planning system has been developed to increase the number of offenders who are connected with employment and/or educational opportunities, mental health treatment, substance abuse treatment, healthcare and housing prior to release.

The following programming and tools have been implemented for eligible inmates: Life's Healing Choices (Recovery Support for men and women), Breaking the Chains of Trauma (coping skills/only women at this time), Moral Reconation Therapy (cognitive behavioral therapy for men and women), Financial Peace University (finances and budgeting for men and women), and Parenting (for women). In addition, a resource pamphlet was developed and printed for the inmates and is currently in circulation.

Number of Clients Assessed: 95; Clients Entered into Jail Programming: 30; Clients receiving Discharge Planning.



## HEAD START/EARLY HEAD START PROGRAM

### Laure Hopper, Program Director

ASSISTANT DIRECTOR: Ju'Nequail Smith

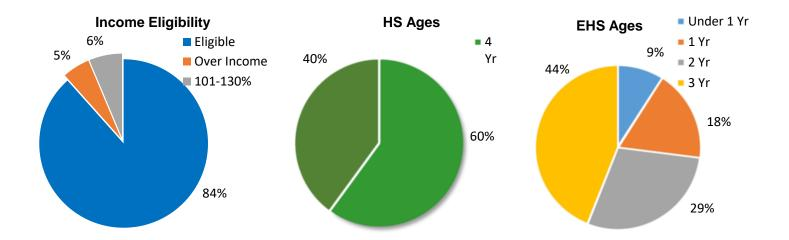


**FUNDING SOURCE:** U. S. Department of Health & Human Services; USDA funded by TN Department of Human Services

### About Us:

SCHRA HS/EHS is located in Southern Middle Tennessee and we serve children and families in thirteen counties. Our funded enrollment for Head Start is 945 and 172 for Early Head Start. We have maintained 100% of our enrollment every month. We have 25 centers and 3 Pre-K collaborations, totaling 78 classrooms. Our Head Start operates full day (8:00a.m.-2:30p.m.) Monday thru Thursday, August- May. Our Early Head Start operates full day (8:00a.m.-2:00p.m.) Monday thru Friday, August- May with home base services provided June-July. Our centers are Tennessee State Childcare licensed, which implement the three-star rating system that uses the ECERS-R and ITERS-R to monitor learning environments and teaching practices.

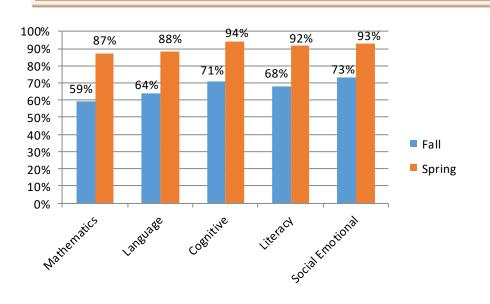
We strive to meet the high demand for early care in our areas. Though we received the Early Head Start Expansion funds, the Early Head Start program continues to be a great need in our area. Our EHS waiting lists range from 35 to 77 at each center, totaling 318 children and families in need for services.



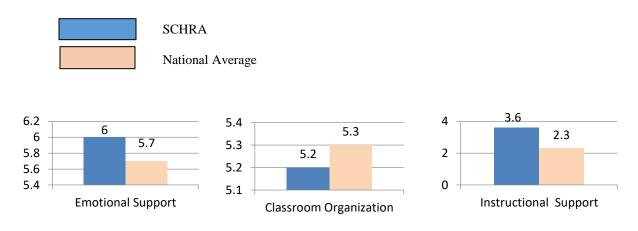
## **OUTCOMES**

#### **Disabilities:** Health: ✓ 12% of children had IEP/IFSP ✓ 99% of children and pregnant women had insurance ✓ 45% were diagnosed prior to enrollment ✓ 97% of children had an ongoing source of health care $\checkmark$ 55% were identified and diagnosed during program year ✓ 96% of children received all immunizations possible ✓ 96% of pregnant women received prenatal health care **Mental Health:** services and 86% received information on the benefits of ✓ Consultant met with staff regarding 27 children's breastfeeding behavior/mental health ✓ 91% of children had accessible dental care ✓ Consultant met with 22 families regarding their children's ✓ 83% of children were up to date on preventative dental behavior/mental health care by the end of the program year ✓ 15 families were referred to outside services 81 182 1099 Head Start - 1099 Early Head Start - 81 Children Served Early Head Start Expansion - 182 500 0 1000 1500

### SCHOOL READINESS GOAL PROGRESS

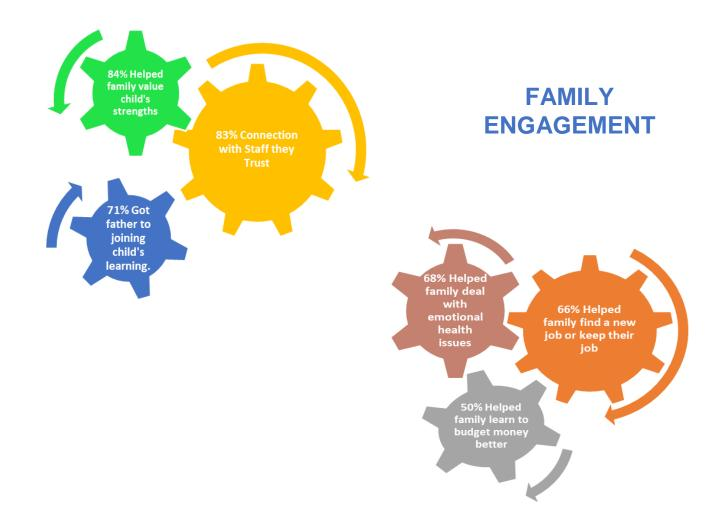


### CLASSROOM ASSESSMENT SCORING SYSTEM (CLASS)





95%	EHS children are meeting or exceeding widely held expectations for gross motor development.
94%	HS/EHS Children Show progress in regulation their own emotions and behaviors.
81%	HS children show progress in demonstrating writing skills.
80%	EHS children show progress in using number concepts and operations.
81%	HS children show progress in using number concepts and operations.



	<b>HS</b> Proposed	HS Expenditures	EHS		EHS Exp	EHS Exp
	Thru 8/18	Thru 6/18	Proposed	EHS Expenditures	Proposed	Expenditures Through
			Thru 8/18	Thru 6/18		June 2018
Personnel	4,086,812	3,470,249	414,917	357,458	1,324,106	938,919
Fringe Benefits	1,897,344	1,637,983	214,144	159,652	478,931	364,806
Travel	111,666	81,040	2,950	2,631	22,700	47,670
Equipment	77,000	76,999	0	0	270,000	240,090
Supplies	236,043	169,494	10,477	4,783	41,913	39,700
Contractual Costs	416,400	413,838	0	0	8,500	4,823
Other Costs	1,018,807	868,378	24,758	46,915	220,583	292,695
Admin Costs	598,015	536,155	43,636	47,410	165,263	141,948
Total:	8,442,087	7,254,136	710,882	618,849	2,531,996	2,070,651

\*HS Program Income: \$17,960 – Sale of two Program Vehicles \*\* EHS Program received \$18,000 from the CSBG Program

Reference• Personnel-HS/EHS Personnel• Fringe Benefits-FICA, Unemployment, Workman's Compensation, Retirement, Health/Dental Insurance• Travel-Mileage, Lodging, Registration, Etc.• Equipment-Vehicle Purchase• Supplies-Office supplies, medical/dental supplies, classroom supplies, food service supplies, etc.• Contractual-Reimbursement for Teacher Assistant's salaries with Pre-K contracts• Construction-fire alarm system, etc.• Other-Rent, utilities, insurance, building maintenance, parent services, printing, staff
development, field trips, etc.

**Audit Information**: The 2017 Audit resulted in no deficiencies and compliance with the requirements for Head Start/EHS Program.

NOTES

\_\_\_\_\_ **4**5 **)**\_\_\_\_\_

\_\_\_\_\_ 46 )\_\_\_\_\_

\_\_\_\_\_ 47

It is the policy of SCHRA to afford all eligible individuals the opportunity to participate in federally funded or assisted programs, and the Agency adopts the following provision: "No person will, on the grounds of race, color, or national origin, be excluded from participation in, be denied benefit of, or be subjected to discrimination under any program or activity receiving federal financial assistance."

www.schra.us

Like us on Facebook Donate Now on PayPal central office located at 1437 Winchester Hwy. Fayetteville, TN 37334 800-221-2642 or 931-433-7182